

22-23 Climate Survey for Parents/Guardians

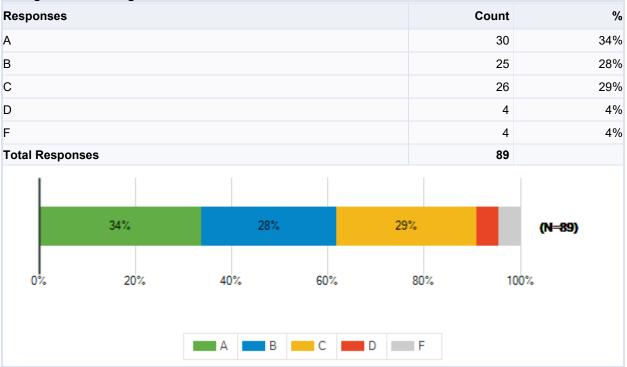
Survey Results

Tamarron Elementary

Lamar Consolidated ISD February 1 - 22, 2023



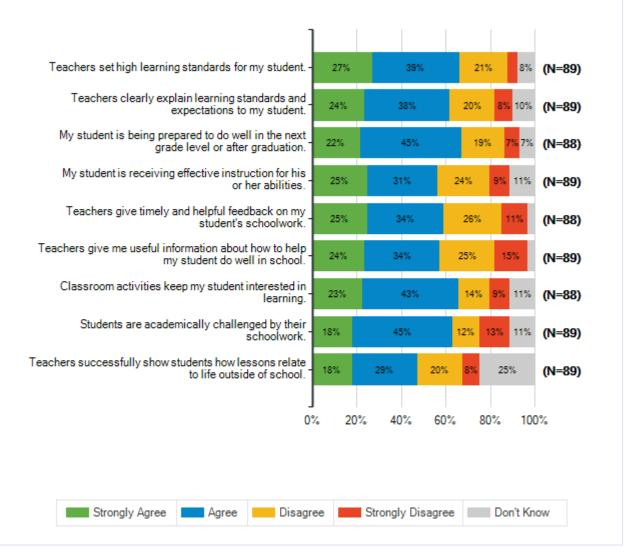
Students receive grades of A, B, C, D or F to report the quality of their work. What grade would you give the overall quality of the education at your student's school? On this scale, A represents outstanding, C is average and F is failing.



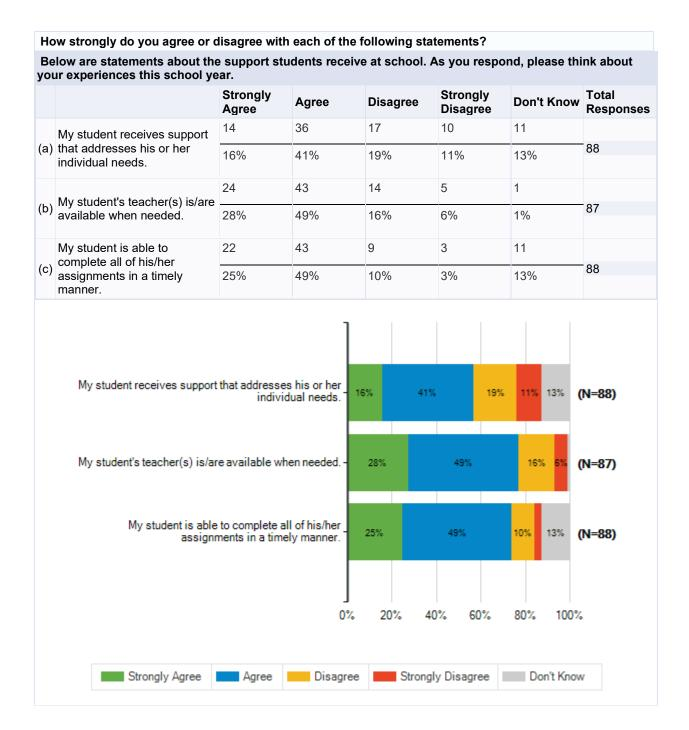
How strongly do you agree or disagree with each of the following statements?

Below are statements about the quality of education your student receives at this school. As you respond, please think about your experiences this school year.

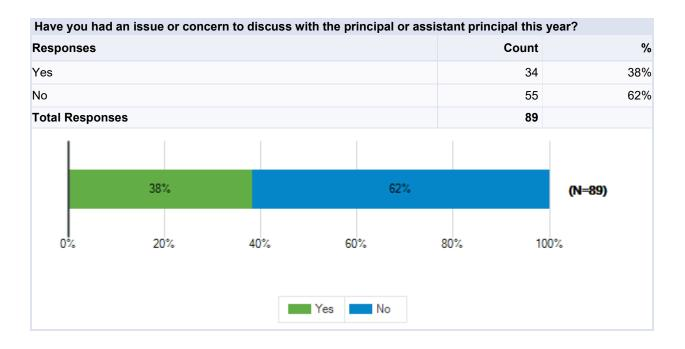
		Strongly Agree	Agree	Disagree	Strongly Disagree	Don't Know	Total Responses
	Teachers set high learning	24	35	19	4	7	
(a)	standards for my student.	27%	39%	21%	4%	8%	89
	Teachers clearly explain	21	34	18	7	9	
(b)	learning standards and expectations to my student.	24%	38%	20%	8%	10%	89
	My student is being prepared	19	40	17	6	6	
(c)	to do well in the next grade level or after graduation.	22%	45%	19%	7%	7%	88
	My student is receiving	22	28	21	8	10	
(d)	effective instruction for his or her abilities.	25%	31%	24%	9%	11%	89
	Teachers give timely and	22	30	23	10	3	
(e)	helpful feedback on my student's schoolwork.	25%	34%	26%	11%	3%	88
	Teachers give me useful	21	30	22	13	3	
(f)	information about how to help my student do well in school.	24%	34%	25%	15%	3%	89
		20	38	12	8	10	
(g)	Classroom activities keep my student interested in learning.	23%	43%	14%	9%	11%	88
	Students are academically	16	40	11	12	10	
(h)	challenged by their schoolwork.	18%	45%	12%	13%	11%	89
	Teachers successfully show	16	26	18	7	22	
(i)	students how lessons relate to life outside of school.	18%	29%	20%	8%	25%	89



		Strongly Agree	Agree	Disagree	Strongly Disagree	Don't Know	Total Responses
	There is a teacher, counselor, or other staff member to	22	39	7	7	14	
(a)	whom my student can go to for help with a school problem.	25%	44%	8%	8%	16%	89
	There is a teacher, counselor, or other staff member to	20	35	9	7	18	
(b)	whom my student can go to for help with a personal problem.	22%	39%	10%	8%	20%	89
	Students receive the support they need to prepare for the	16	32	17	9	15	
(c)	next grade level/life after high school.	18%	36%	19%	10%	17%	89
/ IN	This school offers students a	9	19	32	18	11	
(d)	variety of extracurricular activities.	10%	21%	36%	20%	12%	89
	There is a teacher, counse to whom my student can go There is a teacher, counse to whom my student can go t	o to for help wi	th a school - problem. aff member	25%			N=89) N=89)
	Students receive the suppor		problem.				
	the next grade le	vel/life after h	igh school.	18% 361	6 19%	10% 17% (N=89)
	This school o	ffers students extracurricula		10% 21%	36%	20% 12% (N=89)
			0%	\$ 20% 4	0% 60%	80% 100%	



		Strongly Agree	Agree	Disagree	Strongly Disagree	Don't Know	Total Responses
	The principal and assistant	12	37	12	14	14	
a)	principal(s) make decisions that are in the best interests of all students.	13%	42%	13%	16%	16%	89
	The principal and assistant principal(s) clearly	14	27	18	17	13	
)	communicate the school's goals for the upcoming school year.	16%	30%	20%	19%	15%	89
	The principal and assistant principal(s) are visible on	17	33	6	9	23	
c)	campus throughout the school day.	19%	38%	7%	10%	26%	88
	The principal and assistant	18	34	10	7	20	
1)	principal(s) are visible at school events.	20%	38%	11%	8%	22%	89
	decisions that are		students.	13% 42%	13%	16% 16% (N=89)
	The principal and ass communicate the school	's goals for th	al(s) clearly e upcoming - chool year.	16% 30%	20%	19% 15% (N=89)
	The principal and assista on campus th	nt principal(s roughout the) are visible school day.	19% 38	1% <mark>7%</mark> 10'	[%] 26% (N=88)
	The principal and assista on campus th The principal and assista	roughout the nt principal(s	school day. ⁻		8% <mark>7% 101</mark> 8% 11%		N=88) N=89)

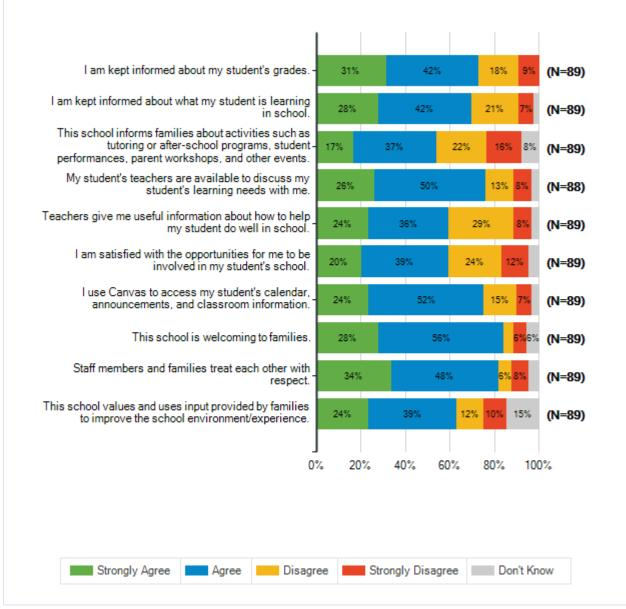


	bsp nen you have had an issue o	r concern to	discuss with	a school ad	ministrator		
•••	ien you nave nau an issue o	Strongly Agree	Agree	Disagree	Strongly Disagree	Don't Know	Total Responses
		2	16	9	7	0	
a)	he or she was available to talk to you.	6%	47%	26%	21%	0%	34
	he or she was courteous	2	13	8	10	1	
b)	and listened to your concerns.	6%	38%	24%	29%	3%	34
	he or she responded to	2	14	7	10	1	
c)	your concerns in a 6% 41% 21%		29%	3%	34		
	be or obe received your	1	10	13	9	0	
d)	he or she resolved your concerns.	3%	30%	39%	27%	0%	33
	he or she wa	as available to	o talk to youS?	6 47%	26%	21% (N=34)
	he or she was court	eous and liste	concerns69	6 38%	24%	29%	N=34)
	he or she respon	ded to your co professio	oncerns in a onal manner69	6 41%	21%	29% (N=34)
	he or sh	e resolved you	ur concerns	30%	39%	27% (N=33)
			۲ %0	20% 4	0% 60%	80% 100%	•

How strongly do you agree or disagree with each of the following statements?

Below are statements about the relationship between you and your student's school. As you respond, please think about your experiences this school year.

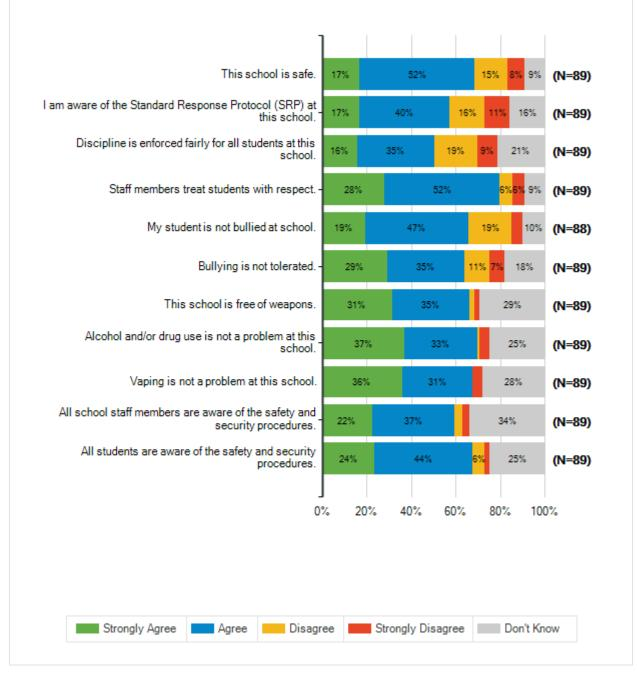
		Strongly Agree	Agree	Disagree	Strongly Disagree	Don't Know	Total Responses
	I am kent informed about my	28	37	16	8	0	
(a)	I am kept informed about my student's grades.	31%	42%	18%	9%	0%	89
	I am kept informed about	25	37	19	6	2	
(b)	what my student is learning in school.	28%	42%	21%	7%	2%	89
	This school informs families about activities such as tutoring or after-school	15	33	20	14	7	
(c)	programs, student performances, parent workshops, and other events.	17%	37%	22%	16%	8%	89
	My student's teachers are	23	44	11	7	3	
(d)	vailable to discuss my tudent's learning needs with ne.	26%	50%	13%	8%	3%	88
	Teachers give me useful information about how to help my student do well in school.	21	32	26	7	3	
(e)		24%	36%	29%	8%	3%	89
	I am satisfied with the	18	35	21	11	4	
(f)	opportunities for me to be involved in my student's school.	20%	39%	24%	12%	4%	89
	I use Canvas to access my	21	46	13	6	3	
(g)	student's calendar, announcements, and classroom information.	24%	52%	15%	7%	3%	89
	This sales at is such a main of the	25	50	4	5	5	
(h)	This school is welcoming to families.	28%	56%	4%	6%	6%	89
		30	43	5	7	4	
(i)	Staff members and families treat each other with respect.	34%	48%	6%	8%	4%	89
	This school values and uses input provided by families to	21	35	11	9	13	
(j)	improve the school environment/experience.	24%	39%	12%	10%	15%	89



How strongly do you agree or disagree with each of the following statements?

Below are statements related to safety and behavior. As you respond, please think about your experiences this school year.

		Strongly Agree	Agree	Disagree	Strongly Disagree	Don't Know	Total Responses
		15	46	13	7	8	
(a)	This school is safe.	17%	52%	15%	8%	9%	89
	I am aware of the Standard	15	36	14	10	14	
b)	Response Protocol (SRP) at this school.	17%	40%	16%	11%	16%	89
		14	31	17	8	19	
c)	Discipline is enforced fairly for all students at this school.	16%	35%	19%	9%	21%	89
	Staff members treat students	25	46	5	5	8	
d)	with respect.	28%	52%	6%	6%	9%	89
		17	41	17	4	9	
e)	My student is not bullied at school.	19%	47%	19%	5%	10%	88
	Bullying is not tolerated.	26	31	10	6	16	
(f)		29%	35%	11%	7%	18%	89
	-	28	31	2	2	26	
g)	This school is free of weapons.	31%	35%	2%	2%	29%	89
	Alcohol and/or drug use is not	33	29	1	4	22	
h)	a problem at this school.	37%	33%	1%	4%	25%	89
	Vening is not a nucleum at	32	28	0	4	25	
(i)	Vaping is not a problem at this school.	36%	31%	0%	4%	28%	89
	All school staff members are	20	33	3	3	30	
(j)	aware of the safety and security procedures.	22%	37%	3%	3%	34%	89
	All students are aware of the	21	39	5	2	22	
(k)	safety and security procedures.	24%	44%	6%	2%	25%	89



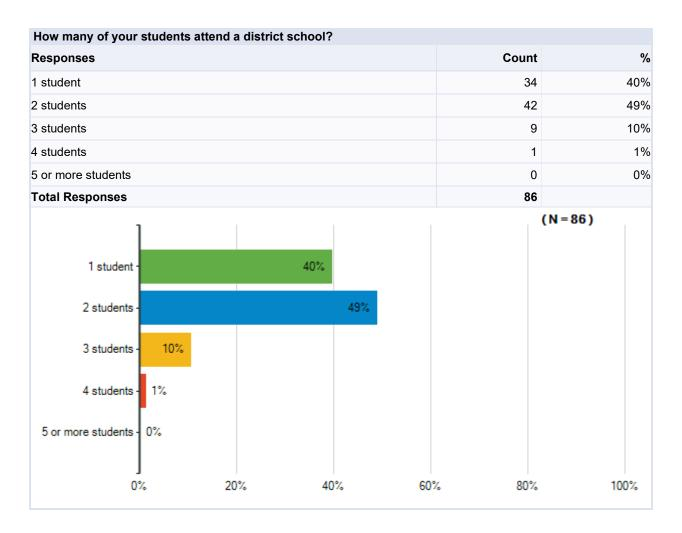
		Strongly Agree	Agree	Disagree	Strongly Disagree	Don't Know	Total Responses	
		30	51	4	2	2		
a)	My student's school is clean.	34%	57%	4%	2%	2%	89	
	N	25	46	9	4	5		
b)	My student has the resources needed for classes.	28%	52%	10%	4%	6%	89	
	My student's school is well- maintained, with working air	28	52	2	2	5		
c)	conditioning and heat, adequate lighting, and well- kept grounds.	31%	58%	2%	2%	6%	89	
	My	student's sch	ool is clean	34%	57%	(N=89)	
	My student has the resou	irces needed	for classes	28%	52%	10% 6% (N=89)	
	My student's school is well- air conditioning and he	at, adequate		31%	58%	6% (N=89)	
			J					
			0%	\$ 20% 4	40% 60%	80% 100%	•	

Culture and ClimateThinking about Tamarron Elementary , how strongly do you agree or disagree with each of the following statements?

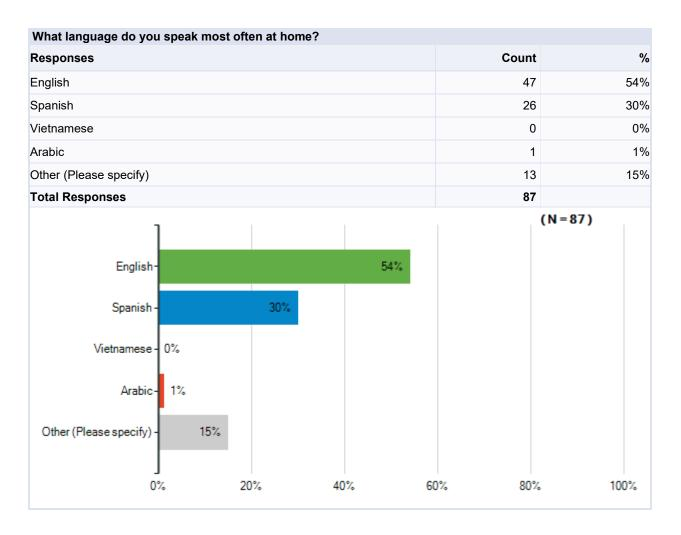
Culture and ClimateThinking about Tamarron Elementary , how strongly do you agree or disagree with each of the following statements?

		Strongly Agree	Agree	Disagree	Strongly Disagree	Don't Know	Total Responses
	School leaders and staff at my student's school are	37	38	4	3	7	
(a)	welcoming to families of all cultures.	42%	43%	4%	3%	8%	89
	School leaders and staff at my student's school are	33	38	1	2	15	
(b)	welcoming to families of all economic backgrounds.	37%	43%	1%	2%	17%	89
	School leaders and staff at my student's school are	37	38	2	3	9	
(c)	welcoming to families of all races/ethnicities.	42%	43%	2%	3%	10%	89
	School leaders and staff at my student's school are	37	34	1	1	16	
(d)	welcoming to families of all religions.	42%	38%	1%	1%	18%	89
	School leaders and staff at my student's school are	36	39	0	1	13	
(e)	welcoming to families who speak languages other than English.	40%	44%	0%	1%	15%	89
	School leaders and staff a welcoming	t my student's s to families of al	school are _ Il cultures	42%	43%	8% (N=89)
	School leaders and staff a welcoming	t my student's s to families of al	school are _ Il cultures.	42%	43%	8% (N=89)
	School leaders and staff a welcoming to families of al			37%	43%	17% (N=89)
	School leaders and staff a welcoming to familie	t my student's e es of all races/e	school are thnicities.	42%	43%	10% (N=89)
	School leaders and staff a welcoming	t my student's s to families of all		42%	38%	18% (N=89)
	School leaders and staff a welcoming to families who sp	t my student's e eak languages	school are other than - English.	40%	44%	15% (N=89)
			0%	20% 40)% 60%	80% 100%	
	Strongly Agree	Agree	Disagree	Strongl	y Disagree	Don't Know	1

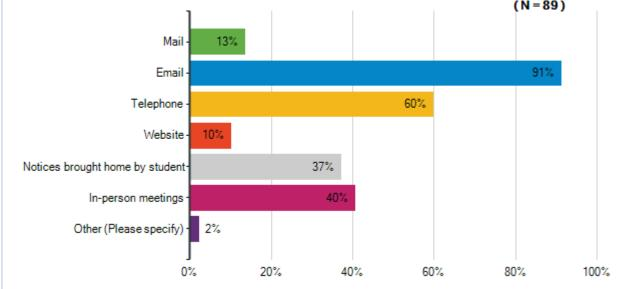
Responses		Count	%
Pre-Kindergarten		7	8%
Kindergarten		8	9%
Grade 1		13	15%
Grade 2		12	14%
Grade 3		6	7%
Grade 4		17	20%
Grade 5		21	25%
Grade 6		0	0%
Grade 7		0	0%
Grade 8		0	0%
Grade 9		0	0%
Grade 10	1	1%	
Grade 11		0	0%
Grade 12		0	0%
Total Responses		85	0 /
Total Responses			= 85)
Pre-Kindergarten - 8% Kindergarten - 9% Grade 1 - 15% Grade 2 - 14% Grade 3 - 7% Grade 4 - 20% Grade 5 - 25% Grade 6 - 0% Grade 7 - 0% Grade 8 - 0% Grade 9 - 0% Grade 10 - 1% Grade 11 - 0%			
Grade 12 - 0%			
-	40%	60% 80%	



 Does vour student re	eceive any of the following services at thi	s school?		
		Yes	No	Total Response
		10	75	Response
a) Special Education		12%	88%	85
		28	56	
b) English Language	Learner	33%	67%	84
		7	77	
c) Gifted Education		8%	92%	84
		9	76	
d) Disability Accommo	odations (504 Plan)	11%	89%	85
	Special Education- 12%	88%		(N=85)
	Special Education- 12%	88%		(N=85)
	English Language Learner - 339	67	%	(N=84)
	Gifted Education - 8%	92%		(N=84)
I	Disability Accommodations (504 Plan)-11%	89%		(N=85)
	0% 20	0% 40% 60%	80% 1	00%
	Yes N			



What are the best ways for the school to communicate w	ith you about your student's edu	ucation?
Responses	Count	%
Mail	12	13%
Email	81	91%
Telephone	53	60%
Website	9	10%
Notices brought home by student	33	37%
In-person meetings	36	40%
Other (Please specify)	2	2%
Total Unique Responses	89	
Total Responses	226	
		(N - 90)



Note: Multiple answers per participant possible. Percentages added may exceed 100 since a participant may select more than one answer for this question.

Responses			Count		%
Email			75		84%
District All-Call system (Skylert)			0		0%
District website			2		2%
Facebook			0		0%
Twitter			0		0%
Notice brought home by student	6		7%		
From another parent	2		2%		
From a District employee	0		0%		
Local news media (TV, radio, newspaper, website)	0		0%		
Other (Please specify)			4		4%
Total Responses			89		
	1	((N=89)		
Email	-			84%	
District All-Call system (Skylert)	0%				
District website	2%				
Facebook	0%				
Twitter	0%				
Notice brought home by student	7%				
From another parent	- 2%				
From a District employee	0%				
Local news media (TV, radio, newspaper, website)	0%				
	—				
Other (Please specify)	4%				